

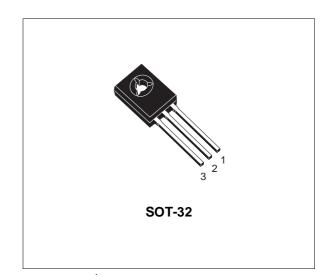
## COMPLEMENTARY SILICON POWER TRANSISTORS

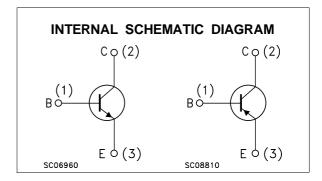
- SGS-THOMSON PREFERRED SALESTYPES
- COMPLEMENTARY PNP NPN DEVICES

#### **DESCRIPTION**

The BD433, BD435, and BD437 are silicon epitaxial-base NPN power transistors in Jedec SOT-32 plastic package, intented for use in medium power linear and switching applications. The BD433 is especially suitable for use in car-radio output stages.

The complementary PNP types are BD434, BD436, and BD438 respectively.





### ABSOLUTE MAXIMUM RATINGS

Symbol	Parameter			Value		Unit
		NPN	BD433	BD435	BD437	
		PNP	BD434	BD436	BD438	
V <sub>CBO</sub>	Collector-Base Voltage (I <sub>E</sub> = 0)		22	32	45	V
Vces	Collector-Emitter Voltage (V <sub>BE</sub> = 0)		22	32	45	V
$V_{CEO}$	Collector-Emitter Voltage (I <sub>B</sub> = 0)		22	32	45	V
V <sub>EBO</sub>	Emitter-Base Voltage (I <sub>C</sub> = 0)			5		V
Ic	Collector Current			4		Α
I <sub>CM</sub>	Collector Peak Current (t ≤ 10 ms)			7		Α
Ι <sub>Β</sub>	Base Current			1		Α
P <sub>tot</sub>	Total Dissipation at T <sub>c</sub> ≤ 25 °C			36		W
T <sub>stg</sub>	Storage Temperature			-65 to 150		°C
Tj	Max. Operating Junction Temperature			150		°C

For PNP types voltage and current values are negative.

June 1997

#### THERMAL DATA

R <sub>thj-case</sub>	Thermal Resistance Junction-case	Max	3.5	°C/W
$R_{thj-amb}$	Thermal Resistance Junction-ambient	Max	100	°C/W

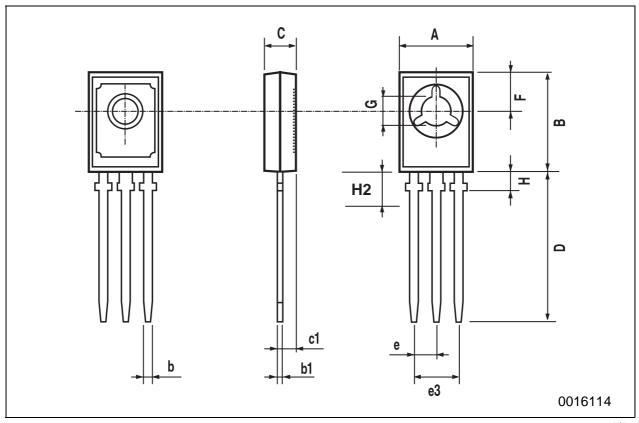
## **ELECTRICAL CHARACTERISTICS** ( $T_{case} = 25$ $^{\circ}C$ unless otherwise specified)

Symbol	Parameter	Test	Conditions	Min.	Тур.	Max.	Unit
І <sub>СВО</sub>	Collector Cut-off Current (I <sub>E</sub> = 0)	for <b>BD433/434</b> for <b>BD435/436</b> for <b>BD437/438</b>	$V_{CB} = 32 \text{ V}$			100 100 100	μΑ μΑ μΑ
I <sub>CES</sub>	Collector Cut-off Current (VBE = 0)	for <b>BD433/434</b> for <b>BD435/436</b> for <b>BD437/438</b>	VcE = 32 V			100 100 100	μΑ μΑ μΑ
I <sub>EBO</sub>	Emitter Cut-off Current (I <sub>C</sub> = 0)	V <sub>EB</sub> = 5 V				1	mA
V <sub>CEO(sus)</sub> *	Collector-Emitter Sustaining Voltage (I <sub>B</sub> = 0)	I <sub>C</sub> = 100 mA	for <b>BD433/434</b> for <b>BD435/436</b> for <b>BD437/438</b>	22 32 45			V V V
V <sub>CE(sat)</sub> *	Collector-Emitter Saturation Voltage	I <sub>C</sub> = 2 A	I <sub>B</sub> = 0.2 A for <b>BD433/434</b> for <b>BD435/436</b> for <b>BD437/438</b>		0.2 0.2 0.2	0.5 0.5 0.6	V V V
V <sub>BE</sub> *	Base-Emitter Voltage	I <sub>C</sub> = 10 mA I <sub>C</sub> = 2 A	$V_{CE} = 5 \text{ V}$ $V_{CE} = 1 \text{ V}$ for <b>BD433/434</b> for <b>BD435/436</b> for <b>BD437/438</b>		0.58	1.1 1.1 1.2	V V V
h <sub>FE</sub> *	DC Current Gain	I <sub>C</sub> = 10 mA I <sub>C</sub> = 500 mA I <sub>C</sub> = 2 A	V <sub>CE</sub> = 5 V for <b>BD433/434</b> for <b>BD435/436</b> for <b>BD437/438</b> V <sub>CE</sub> = 1 V V <sub>CE</sub> = 1 V for <b>BD433/434</b> for <b>BD435/436</b> for <b>BD437/438</b>	40 40 30 85 50 50 40	130 130 130 140		
h <sub>FE1</sub> /h <sub>FE2</sub> *	Matched Pair	IC = 500 mA	V <sub>CE</sub> = 1 V			1.4	
f⊤	Transition frequency	I <sub>C</sub> = 250 mA	$V_{CE} = 1 V$	3			MHz

<sup>\*</sup> Pulsed: Pulse duration = 300 μs, duty cycle 1.5 %

# SOT-32 (TO-126) MECHANICAL DATA

DIM.	mm			inch			
	MIN.	TYP.	MAX.	MIN.	TYP.	MAX.	
Α	7.4		7.8	0.291		0.307	
В	10.5		10.8	0.413		0.445	
b	0.7		0.9	0.028		0.035	
b1	0.49		0.75	0.019		0.030	
С	2.4		2.7	0.040		0.106	
c1	1.0		1.3	0.039		0.050	
D	15.4		16.0	0.606		0.629	
е		2.2			0.087		
e3	4.15		4.65	0.163		0.183	
F		3.8			0.150		
G	3		3.2	0.118		0.126	
Н			2.54			0.100	
H2		2.15			0.084		



Information furnished is believed to be accurate and reliable. However, SGS-THOMSON Microelectronics assumes no responsability for the consequences of use of such information nor for any infringement of patents or other rights of third parties which may results from its use. No license is granted by implication or otherwise under any patent or patent rights of SGS-THOMSON Microelectronics. Specifications mentioned in this publication are subject to change without notice. This publication supersedes and replaces all information previously supplied. SGS-THOMSON Microelectronics products are not authorized for use as critical components in life support devices or systems without express written approval of SGS-THOMSON Microelectonics.

© 1997 SGS-THOMSON Microelectronics - Printed in Italy - All Rights Reserved

SGS-THOMSON Microelectronics GROUP OF COMPANIES

Australia - Brazil - Canada - China - France - Germany - Hong Kong - Italy - Japan - Korea - Malaysia - Malta - Morocco - The Netherlands - Singapore - Spain - Sweden - Switzerland - Taiwan - Thailand - United Kingdom - U.S.A



This datasheet has been download from:

www.datasheetcatalog.com

Datasheets for electronics components.