

## PLCC SOCKETS PLASTIC LEADED CHIP CARRIER SOCKET SURFACE MOUNT

INTRODUCTION:

Adam Tech SMT PLCC Series Sockets are low profile, thin wall sockets designed to convert plastic leaded chips to a thru-hole PCB format on a .100" centerline grid. They conform to JEDEC MS 016 and MS 018 pin count standards. Adam Tech's superior precision stamped contact design provides consistent, high retention contacts for all size chips. Chip exchanges or replacements are easily made with Adam Tech's chip remover part no. PLCC-EXT.

#### FEATURES:

Full range of sizes from 20P ~ 100P Consistent, uniform high retention contacts Compatible with wide range of chip sizes No solder wicking design Hi Temp PPS insulator Open frame design for viewable solder joints

#### MATING PLASTIC LEADED CHIPS:

All EIA / JEDEC compliant PLCC

#### SPECIFICATIONS:

#### Material:

Standard Hi-Temp insulator: PPS, Glass reinforced, rated UL94V-0 Insulator Color: Brown Contacts: Phosphor Bronze

#### **Contact Plating:**

Tin over copper underplate overall

#### **Electrical:**

Operating voltage: 250V AC max. Current rating: 1 Amp max. Contact resistance: 30 m $\Omega$  max. initial Insulation resistance: 1000 M $\Omega$  min. Dielectric withstanding voltage: 500V AC for 1 minute

#### Mechanical:

Insertion force: 6.35 oz max. Withdrawal force: 1.0 oz min Temperature Rating: Operating temperature: -55°C to +105°C Soldering process temperature: 260°C

#### PACKAGING:

Anti-ESD plastic tubes

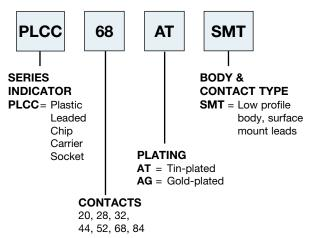
#### APPROVALS AND CERTIFICATIONS:

UL Recognized & CSA Certified, File no. E224053



PLCC SERIES

#### **ORDERING INFORMATION**





#### OPTIONS:

Add designator(s) to end of part number **P** = With polarizing pegs **TR** = Tape and reel packaging

## www.adam-tech.com

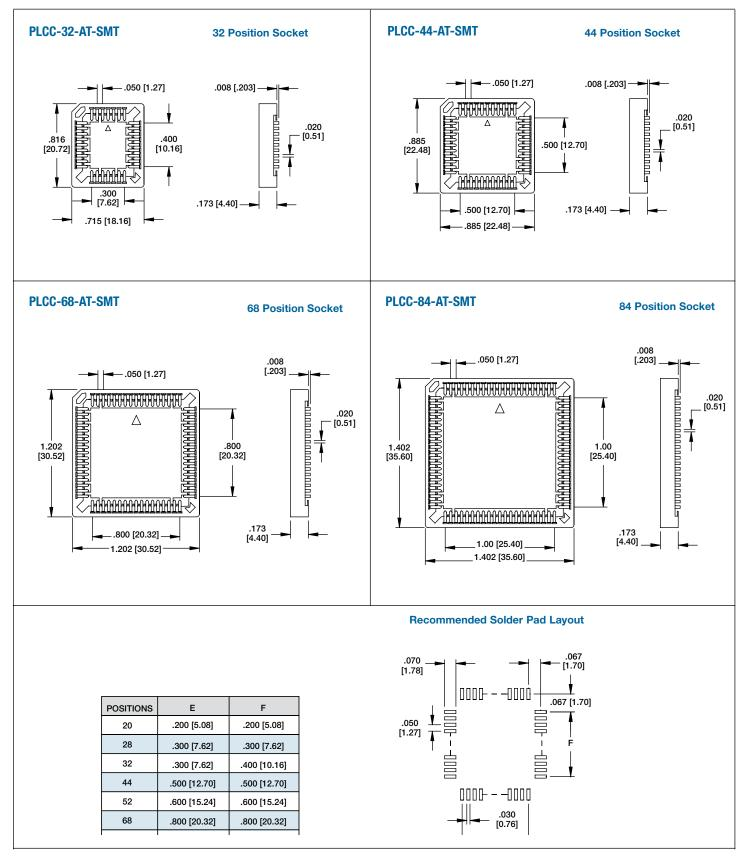


# PLCC SOCKETS

PLASTIC LEADED CHIP CARRIER SOCKET SURFACE

## MOUNT

PLCC SERIES





# PLCC SOCKETS

PLASTIC LEADED CHIP CARRIER SOCKET THRU-HOLE PLCC SERIES

#### INTRODUCTION:

Adam Tech PLCC Series Sockets are designed to convert plastic leaded chips to a thru-hole PCB format on a .100" centerline grid. They conform to JEDEC MS 016 and MS 018 pin count standards. Adam Tech's superior precision stamped contact design provides consistent, high retention contacts for all size chips. Chip exchanges or replacements are easily made with Adam Tech's chip remover part no. PLCC-EXT.

#### FEATURES:

Full range of sizes from 20P ~ 100P Consistent, uniform high retention contacts Compatible with wide range of chip sizes No solder wicking design Hi Temp PPS insulator version available

#### MATING PLASTIC LEADED CHIPS:

All EIA / JEDEC plastic leaded chips

#### **SPECIFICATIONS:**

#### Material:

Standard Insulator: PBT, Glass reinforced, rated UL94V-0 Optional Hi-Temp insulator: PPS Insulator Color: Black (Brown for PPS) Contacts: Phosphor Bronze

#### **Contact Plating:**

Tin over copper underplate overall

#### **Electrical:**

Operating voltage: 250V AC max. Current rating: 1 Amp max. Contact resistance: 30 m $\Omega$  max. initial Insulation resistance: 1000 M $\Omega$  min. Dielectric withstanding voltage: 500V AC for 1 minute

#### Mechanical:

Insertion force: 6.35 oz max. Withdrawal force: 1.0 oz min

#### **Temperature Rating:**

Operating temperature: -20°C to +85°C Soldering process temperature: Standard insulator: 235°C Hi-Temp insulator: 260°C

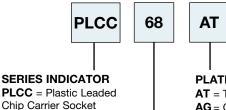
PACKAGING: Anti-ESD plastic tubes

#### APPROVALS AND CERTIFICATIONS:

UL Recognized & CSA Certified, File no. E224053



#### **ORDERING INFORMATION**



PLATING AT = Tin-plated AG = Gold-plated

**CONTACTS** 20, 28, 32, 44, 52, 68, 84,100



#### **OPTIONS:**

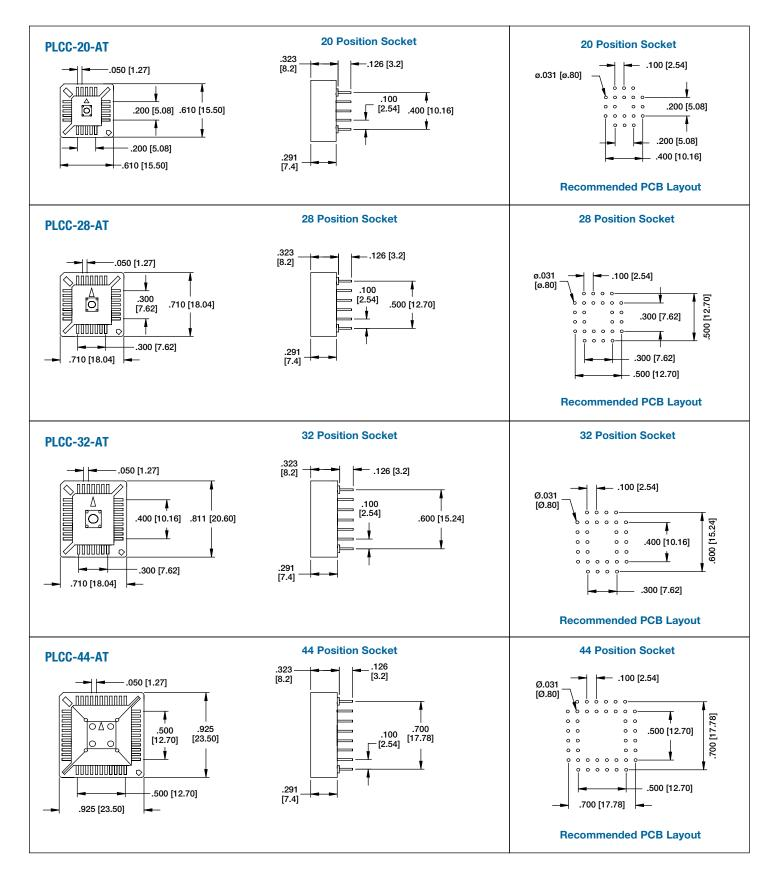
Add designator(s) to end of part number **HT** = Hi-Temp Polyphenylene Sulfide (PPS) Insulator Material for hi-temp soldering process up to 260°C

## www.adam-tech.com



# PLCC SOCKETS PLASTIC LEADED CHIP CARRIER SOCKET

THROUGH HOLE PLCC SERIES





PLCC SOCKETS PLASTIC LEADED CHIP CARRIER SOCKET THROUGH HOLE PLCC SERIES

